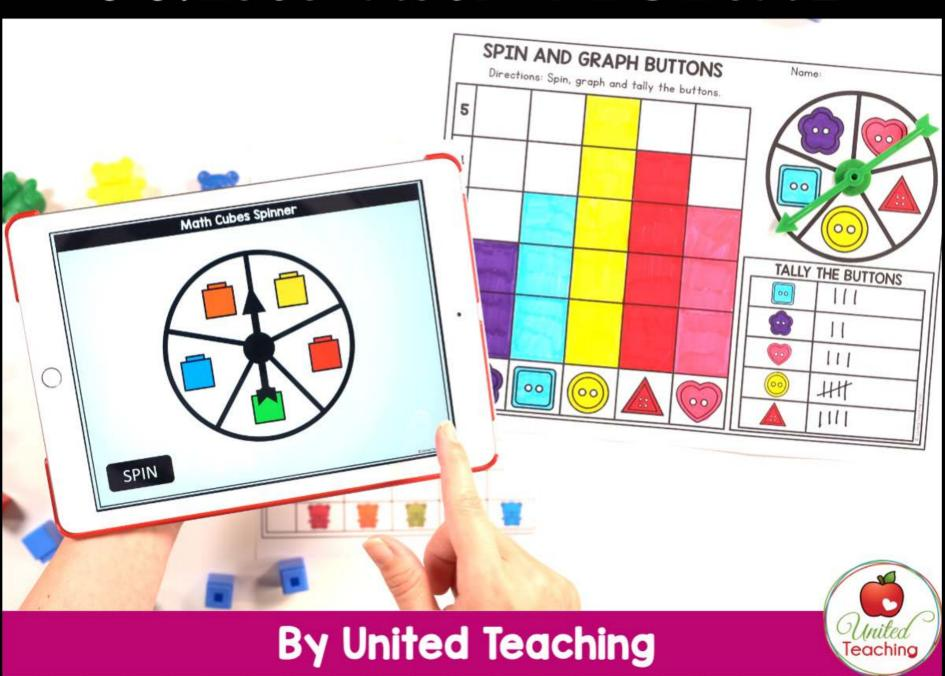
GRAPHING PRINT AND DIGITAL



THANK YOU FOR YOUR DOWNLOAD

Thanks for downloading this product! I hope it meets your needs and your children enjoy doing the activities. If you have any questions or suggestions please do not hesitate to contact me.

FIND ME

TERMS OF USE







info@unitedteaching.com

Copyright ©2015 United Teaching - All rights reserved.

The purchase of a product entitles the purchaser the right to use the product for personal and single classroom purposes only.

Posting the product in whole or in part on the Internet in any form is strictly prohibited and is a violation of the Digital Millennium Copyright Act (DMCA).

CLIPART AND FONTS

<u>Clip art:</u> Whimsy Clips, Educlips, Creative Clips, Graphics from the Pond, Scrappin Doodles, Pink Cat Studio, RamonaM Graphics, Ross's Jungle. Teacher's Scrapbook, Zip-a-Dee Doo-Dah, The Cher Room, Ashley Hughes, The Painted Crow, Dancing Crayon Designs, Creating4theClassroom, Mixed Up Markers, Dazzling Clips.

Fonts: Kimberly Geswein Fonts

<u>Audio Clips:</u>














United Teaching Products



GRAPHING



This Graphing unit includes print and digital graphing activities that reinforce the skill of analyzing graphs and data. Using engaging hands-on and interactive digital activities, students will sort, organize, and graph data.

There are 10 themes for students to explore and graph using a range of activities including:

- Digital graphing with Google SlidesTM
- Digital Spinners with print color mats
- Digital Spinners with accompanying worksheets
- Standalone worksheets

GRAPHING

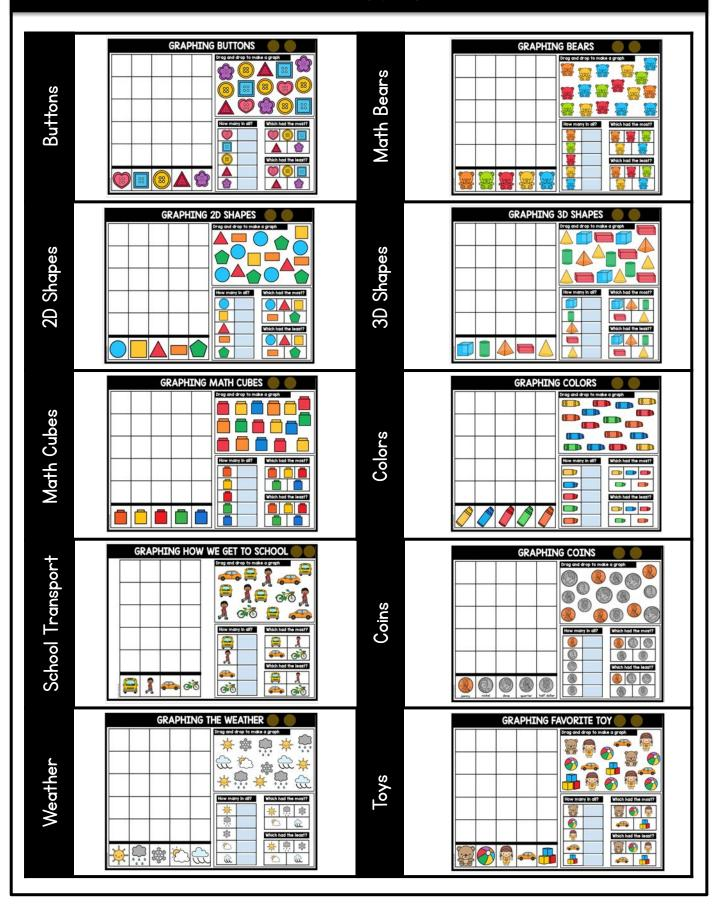
Graphing themes included:

- Button shapes
- Bear counters
- Math Cubes
- 2D Shapes
- 3D Shapes
- Coins
- Colors with Crayons
- School Transport
- Weather
- Favorite Toys

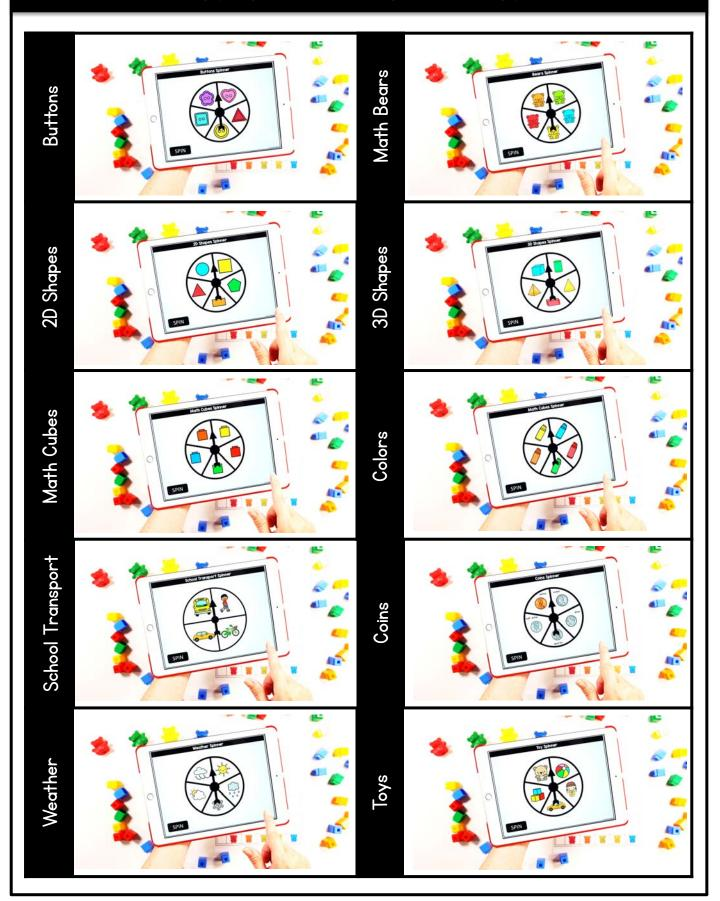
The digital nature of the graphing spinners will excite and motivate students as they complete the graphing activities.

All you need to do is open the selected spinner in PowerPointTM and provide the selected activity. The digital spinners can be used on interactive whiteboards, computers and tablets such as an iPad.

DIGITAL GRAPHING



GRAPHING SPINNERS



GRAPHING WITH DIGITAL SPINNERS


MATS									2D SHAPES							. 3D SHAPES Directions: Spin and graph the 3d shapes.						
			VAI							Direc	tions: Sp	in and gr	aph the 2d i	shapes.		- 6	1	ections: Spil	and graph	The 3d shape		
									ю			4					4	1		+		
	BUTTONS Directions: Spin and graph the buttons. 10 9 8 7 HOW WE GET TO SCHOOL Directions: Spin and graph the school frames 8				-	Direc		EARS	9			+		_		- 8	+	+	1	1		\parallel
Directions: Spin and graph the buttons.				tons.	- -	T	Tona Spin and graph	8			+	+	_		- 7	\top	MATH CUBES Directions: Spin and graph the math cubes.					
L	ю				_	-		1	7			\perp	_	_		- 6	+ $ $ $ $	10	Directions: 3	ipin and graph	the math o	ubes.
	٩				COLORS					<u></u> _		\perp	WEATI			1 11	N	¬—		-		
Ī																weather.		.				
				ю								ю										
				q						_ -	\vdash	q			Г							
) I will graph the school if any			8						COINS		8					TOYS Directions: Spin and graph the toys.						
_				7			Io	Dire	ections: S	oin and grap	h the col	7			Ħ	ю	U	rections: Spi	n ana graph	The Toys.		11
							q	-		+	+	6			H	q			-		 	$\parallel + -$
_				6			-			+	+	5			+					-		$\parallel + -$
				5			8			_	_				H	8						-
				4			7					4			Ц	7			ļ			
				3			6					3			Ц	6						
				2			5					2			\prod	5						
				1			4					1			П	4						F 100
							3			1			<u></u>	÷	1	3						1
				_	II	1	2			+	+	Ļ		000	Т,	2						1
	(F)		-	~ 3							+	\dashv	\dashv			1						1
_		3	•	O	D						-		<u></u>				979					
								penny	nicke	dime		rter	alf dollar		Į					-		Manual

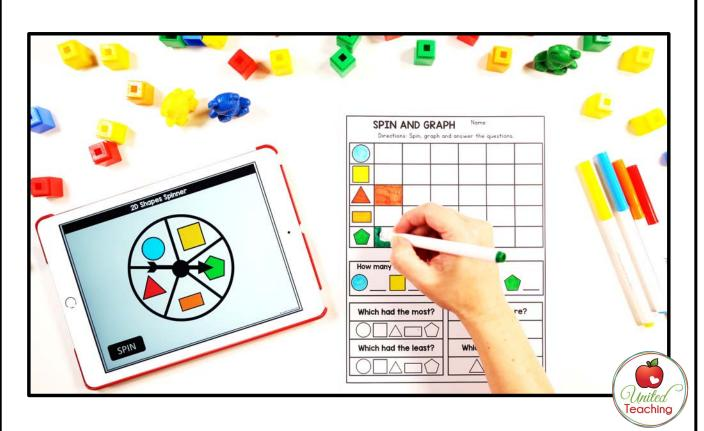


United Teaching

GRAPHING WITH DIGITAL SPINNERS


WORKSHEETS






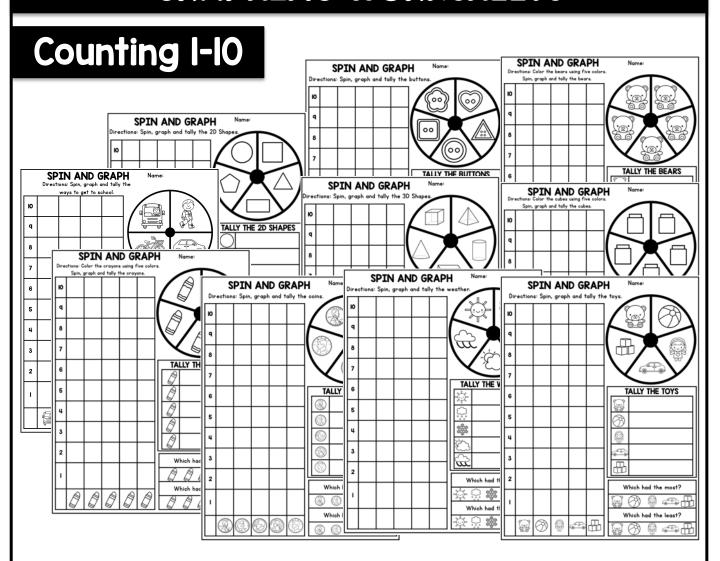
GRAPHING WORKSHEETS

Counting 1-5





GRAPHING WORKSHEETS





Name: SPIN AND GRAPH Directions: Spin, graph and answer the questions Preview How many of each? Which had more? Which had the most? had the least? Which had fewer? © United Teaching 2021

