

THANK YOU FOR YOUR DOWNLOAD

Thanks for downloading this product! I hope it meets your needs and your children enjoy doing the activities. If you have any questions or suggestions please do not hesitate to contact me.

FIND ME

TERMS OF USE







info@unitedteaching.com

Copyright ©2015 United Teaching - All rights reserved.

The purchase of a product entitles the purchaser the right to use the product for personal and single classroom purposes only.

Posting the product in whole or in part on the Internet in any form is strictly prohibited and is a violation of the Digital Millennium Copyright Act (DMCA).

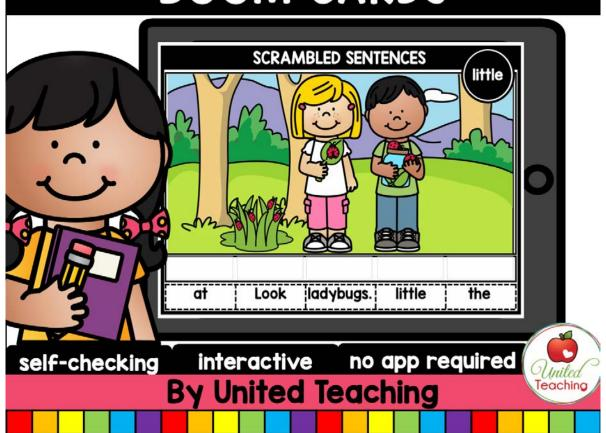
CLIPART AND FONTS

Clip art: Whimsy Clips, Educlips, Creative Clips, Graphics from the Pond, Scrappin Doodles, Pink Cat Studio, RamonaM Graphics, Ross's Jungle. Teacher's Scrapbook, Zip-a-Dee Doo-Dah, The Cher Room, Ashley Hughes, The Painted Crow, Dancing Crayon Designs, Creating4theClassroom, Little Red's Clip Art.

Fonts: Kimberly Geswein Fonts Audio Clips:

MORE PRODUCTS BY UNITED TEACHING

SENTENCE BUILDING PRE-PRIMER SIGHT WORDS BOOM CARDS




Teach your students to recognise, read and write pre-primer sight words with the Sight Word Activity Books. The sight word booklets contain 8 activities for each sight word on the Pre-Primer list. The activities have been designed to be fun, hands-on, and engaging. With each booklet following a predictable format, once the activities have been introduced to students, they will be able to complete them independently.


There are 40 sight word booklets; one for each word on the Pre-Primer sight word list:


a	funny	look	see
and	go	make	the
away	help	me	three
big	here	my	to
blue	I	not	two
can	in	one	up
come	is	play	we
down	it	red	where
find	jump	run	yellow
for	little	said	you

Included in each foldable sight word book are the following activities:

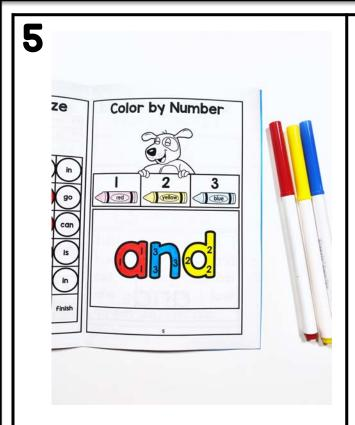
- Read and Write: Students trace the sight word, box it up, and unscramble the letters to spell and write the sight word.
- Sight Word Sentences: Students read and complete the sentences by writing the missing sight word. A picture word bank is included to aid students in reading the sentences.
- Word Find: Students find and color the sight word in the wordsearch.
- **Sight Word Maze:** Students find the path through the maze by coloring the sight word.
- Sight Word Color by Number: Students color the sight word using the color code.
- **Sight Word Pyramid**: Students practice spelling the sight word by writing the sight word in a pyramid.
- Sight Word Read and Highlight: Students read the sight word paragraph and highlight the focus sight word.
- Read, Write and Draw: Students read the sentence, write it, and draw a picture for the sentence.







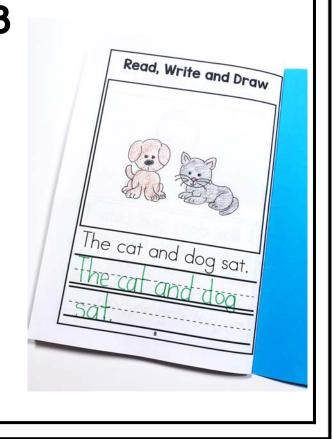






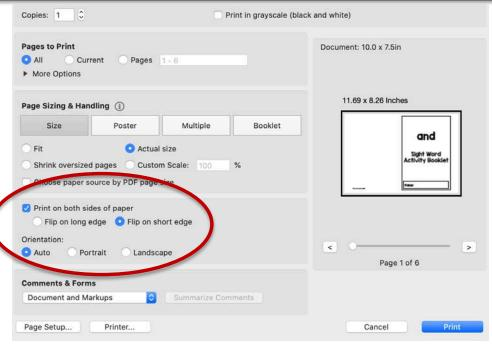







HOW TO ASSEMBLE SIGHT WORD BOOKS

Print pages on both sides of paper with 'flip on short edge' selected.




I. Print Cover on colored cardstock or paper.



2. Print and collate activity pages.



3. Fold cover and pages.



4. Staple booklet.



